## **RF RGBW Wall Mounted Controller**



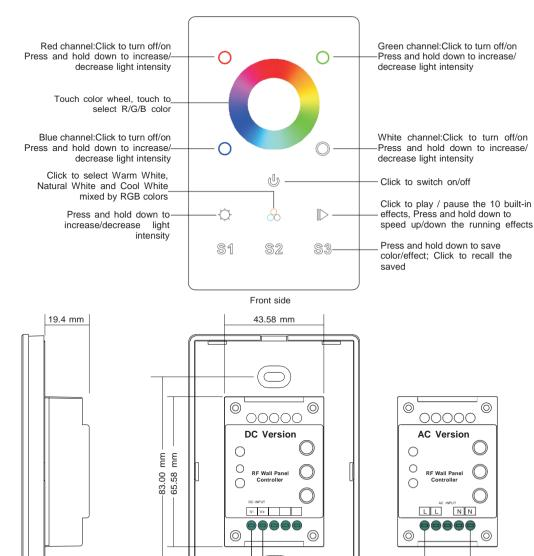




DC Power input

Important: Read All Instructions Prior to Installation

### Function introduction



Product Data

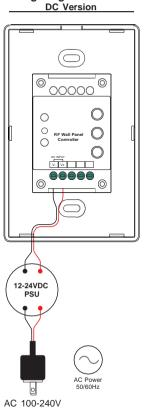
	DC Version	AC Version
Output Signal	RF signal	RF signal
Power Supply	12-24VDC	100-240VAC
Power consumption	200 mA	15 mA
Operating temperature	0-40°C	0-40°C
Relative humidity	8% to 80%	8% to 80%
Dimensions	75x120x29.1mm	75x120x29.1mm

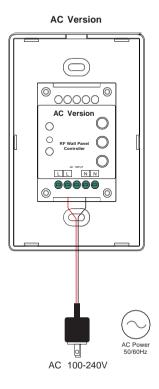
- Touch sensitive
- Glass interface(white & black)
- · Compatible with all universal series RF receivers
- · Control RGBW color
- · Control 1 zone/area
- · Waterproof grade: IP20

#### Safety & Warnings

- DO NOT install with power applied to device.
- DO NOT expose the device to moisture.

# Wiring diagram





Back side

AC Power input

## Operation

## Pair with RF receivers:

Click (b) button of the wall controller on RF receiver on RF recei

How to delete the pairing:
Press and hold down "Learning Key" on the receiver for over 3 seconds until connected LED lights flicker twice, which means the pairing is deleted successfully.

## Installation

