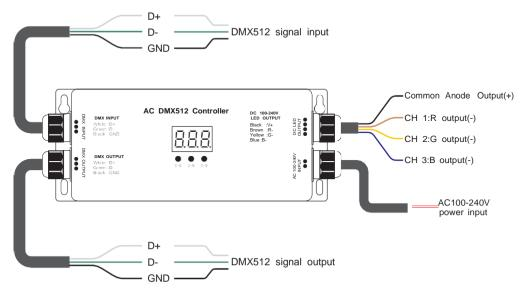
High Volt DC100~240V LED Strip DMX Controller F© (€ ₽₽₽₽\$ ⊕ 🎯

Important: Read All Instructions Prior to Installation

Function introduction



Product Data

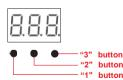
Input Voltage	Output Voltage	Output Current	Max Load	Size(LxWxH)
AC 100-240V	DC 100-240V	Max 3x1.66A	500W@110V 1000W@240V	180.5x73.6x38mm

- Standard DMX512 compliant control interface, enable to set the DMX address freely. And show address Via digital numueric display.
- Safe and reliable full isolation design
- Output for high voltage DC100~240V LED Strip
- $\mbox{\cdot}$ With both Master / Decoder functions switchable.
- · High temperature resistant address digital display.
- Waterproof grade:IP67

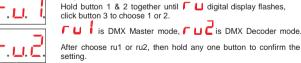
Safety & Warnings

- \bullet DO NOT install with power applied to device.
- This device is IP67 rating and protected against damp environment.

Operation



r.u. l.



A. Choose mode

B. Set DMX Decoder Address

If the controller at DMX Decoder mode $\Gamma \sqcup c$, you need to set the DMX address by holding any one of the buttons until the display flashes, then click the buttons to set address, then hold any one button to confirm the setting.

C. Set DMX Channels

Li means the decoder occupies 3 dmx address, Li means the decoder occupies 1 dmx address, Li means the decoder

Note: the factory defaults setting is DMX Decoder mode ru2, 3cH

Instruction for Master mode

1. All the connected DMX decoders should be address 001 only. 2. After set the controller to be DMX Master mode, you can adjust its programs, brightness, speed.

3. Keep on clicking button 1 you can get $P, \frac{1}{2}, \frac{1}{2}, \frac{1}{2}$

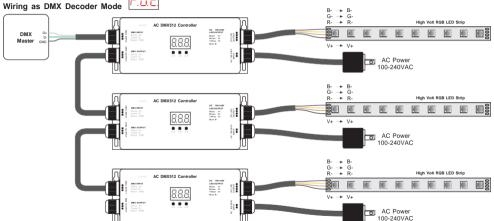
P means program, keep on clicking button 3, to play 10 running programs.

 $rac{1}{2}$ means speed, keep on clicking button 3, to adjust the speed of running programs. From $rac{1}{2}$ = $rac{1}{2}$, speed turns slower and slower

From b - to b - b, brightness turns more and more bright

means color, keep on clicking button 3, to get total 9 static colors.

Wiring diagram



Wiring as DMX Master Mode High Volt PGB LED Strin AC DMX512 Controlle M DC 19934 LED-DUTFU Black N+ Bloan R-Yellaw D-Black R-Fill 1 -.u. -8.8.8. V+ -> V+ Master Mode ... AC Power 100-240\/AC High Volt RGB LED Strip AC DMX512 Controller DC 1993 LED-DUTFI Back V+ Broats R-Yellaw /D-8.8.8. V+ -+ V+ Decoder Mode . . . AC Power 0 100-240VAC High Volt RGB LED Strip DC 100-24 LED CUTPU Black //v Brown R-Tathow /C-Black R-. u. C Decoder Mode ... AC Power 100-240VAC