LED Touch Sensor Dimmer

Model: SR-2004 series

Brief introduction of buttons



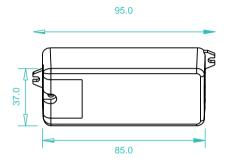
Feature


- High sensitivity.
- · Short touch the led sensor head to On/Off
- Long touch the led sensor head to dim

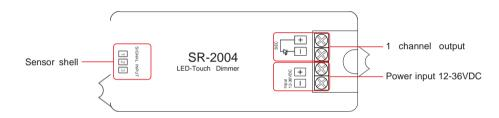
Parameter

Part No.	luput Voltage	Current	Output	Remarks 1	Remarks 2
SR-2004	12-36VDC	1x8A	1x(96-288)W	Constant voltage	Dim & Switch

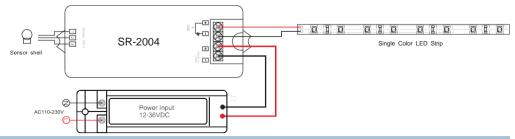
Product Size







Wiring diagram



Safety & Warnings

1) The product shall be installed and serviced by a qualified person.

2) IP20.Please avoid the sun and rain. When installed outdoors, please ensure it is mounted in a water proof enclosure.

3) Always be sure to mount this unit in an area with proper ventilation to avoid overheating.

4) Please check if the output voltage of any LED power supplies used comply with the working voltage of the product.

5) Never connect any cables while power is on and always assure correct connections to avoid short circuits before switching on.

6) Please ensure that the cable is secured tightly in the connector

7) For update information please consult your supplier.